




Thomas H. Schäfer, MD HEUSCH GmbH & Co. KG, Aachen, Germany

Istanbul / Gaziantep, 13th + 16th November 2012




Heusch Introduction



Shearing to perfection

How textiles are shorn





What type of textile are suited for shearing?

- Carpets
- Upholstery fabric
- Terry towels
- Dress fabrics
- Blankets
- Fleeces
- Car flooring and panelling
- Embroidery
- Wool, worsted yarn
- Plush, handled plush
- Non-woven



Shearing to perfection

Reasons for Shearing

- Cleaning
- Color intensity
- Surface texture
- Loop opening (e.g. terry towel, carpet)
- Embroidery threats cut-off
- Planing of surface



Shearing to perfection

Fibre types for Shearing

- Natural Fibres
 - Wool, cotton, silk, sisal, coco-fibre, ...
- Synthetic Fibres
 - Carbon
 - Polyamide
 - Polyester
 - Polyacrylics
 - Spandex





Shearing results are defined by:

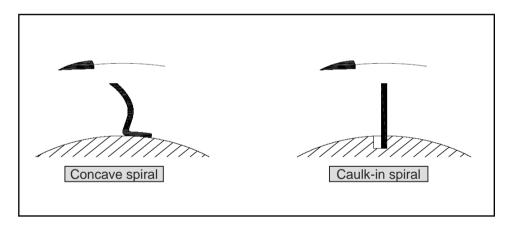
- Mounting of the spiral on the shearing cylinder
- File cut on the spiral
- Type of ledger blade used perfect results only when using Heusch spirals and ledger blades in combination
- Sharpness & condition of spirals and ledger blades
- Adjustment of shearing unit and shearing table
- Speed of fabric
- Pre-treatment of fabric (brushing, pole rotor)





Type of shearing spirals

- With or without file cut (e.g. embroidery)
- Concave design of the spiral guarantees always perfect shearing angle for best shearing result
 - **1.5mm** width
 - 2.0mm width
- Caulked spirals
 - 2.1mm width
 - 2.5mm width



Type of Mounting

- **Caulked-in spirals** (10 degree angle) (e.g. carpets, brushes, shredding,...)
 - Copper fixed in the grooves
 - Heavy cuts, dense fabric, special purpose
- Screwed concave spirals (+/- 25 degree angle) (e.g. carpets, micro fibre)
 - No side disk
 - Heavy cuts, dense fabric
- Stretched concave spirals with some screws

(e.g. carpets)

- With side disk
- Single winding and pitch up to 1400mm
- Heavy cuts
- Stretched concave spirals (e.g. cloth, cotton, velvet)
 - Only side disk
 - Multilpe winding and short pitch <1000mm









File cut on the spiral


Fabric to be shorn	Cuts per cm* (depending on type of fibre, fibre density, machine settings)	Number of file cuts
worsted yarn, wool	24	18
embroidery	6-8	13 or 0
napless fabrics	6	13 or 0
plush	24	15
handle plush (aka nicki)	24	13
fleece	24	13
blankets	12	13
carpets	20	9 or 11
non-woven	30	13

* # of spirals x cylinder rpm fabric speed

Shearing to perfection

Ledger Blades

- HL High Performance
 - High alloyed tool steel
 - Hardness up to 57 HRC
 - For low-abrasive fabrics (e.g. wool, cotton)
- H4 Maximum Performance
 - High alloyed chromium steel
 - Hardness up to 62 HRC
 - For medium-abrasive fabrics (e.g. Nylon)
- Polymant Extreme Output Challenger
 - Powder metallurgy high speed steel
 - Hardness up to 62 HRC outstanding operation lifetime
 - For high-abrasive fabrics (e.g. Carbon, Polyester)





Maintenance and Service

- Shearing machines and cylinders are exposed to wear and tear
- Both have to checked and controled regularly to ensure best shearing results
 - Check-up on bearings and journals
 - Balancing and true-running
 - Centering of cylinder and shearing table
 - Re-sharpening of spirals
- Heusch offers these services either on your shop-floor or parts can be send in for repair of preventive services
- Reduce unplanned downtimes and ensure best shearing results





Management Summary

- There is no "One size fits all" approach to shearing
- To get the required shearing result the supplier should suggest the best solution
- Heusch provides 168 combinations of mounting types (4), file cuts (7), ledger blades (3) and width (2)
- Including cylinder length, pitch and number of spiral on the cylinder Heusch can provide a nearly infinite number of combinations
- Only Heusch can provide the best shearing solution!



Thank You!